masterpass

For quicker, hassle-free school payments, try Qkr! today

Introducing Qkr! (pronounced 'quicker') by Mastercard, the secure and easy way to order and pay for school items from your phone at a time and place that suits you.

With Qkr you can:

- Order and pay for your child's lunches, reducing the need to bring cash to school;
- Pay for a variety of school items;
- See your receipts on the app and get them sent by email if required.



Getting started is easy - try it yourself today

Step 1 Download Qkr!

on your Android phone or iPhone. iPad users can download iPhone app



Step 2 Register

Select your Country of Residence as 'Australia' and follow the steps to register

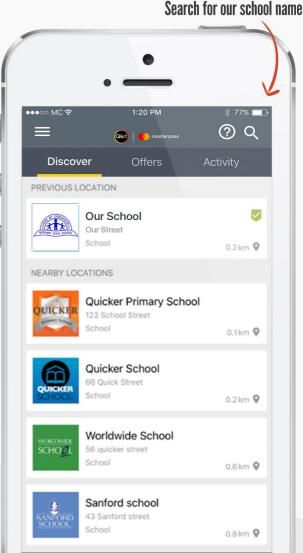
Step 3 Find our school

Our school will appear in 'Nearby Locations' if you're within 10kms of the school, or search for our school by name.

Step 4 Register your children

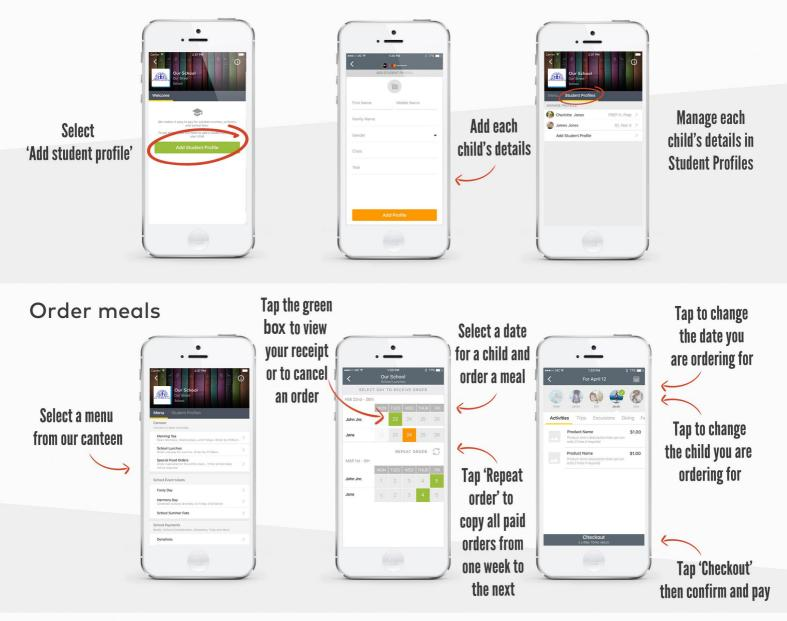
When first accessing our school you will be prompted to add a student profile for your child. This allows you to make orders and payments for them. lf you have made a purchase you can select our school from 'Previous Location'

If you're within 10 kms of the school, you can select our school from 'Nearby Locations'





Add your children's details in Student Profiles



Making payments

• • \$16.00 Ĩ. \$0.70 HU 2 JUN 🔮 James Jo \$1.20 \$3.00 \$3.80 \$3.80 \$1.30 \$3.80 n Rol \$2.20 \$16.00 \$3.00 TUE 7 JUN 🙆 Cha \$1.20 \$16.00 \$3.80 \$16.00 \$1.30 Our School

At checkout select which card to pay with.

Pay with any cards accepted by the school.

Once your payment is approved you can continue to the home page, or view your receipt.

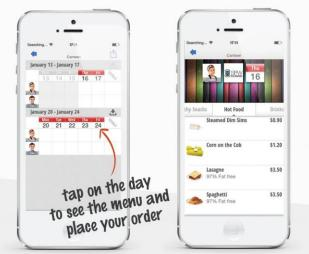
Add up to 5 cards to your wallet



Manage your children's details



Order meals



Save time & re-order



Add multiple payment cards

